
Youth Ambassador Skills Passport



Name:	Year group:	
In-School Coordinator:		

Next Steps
South West



Working Together

Welcome to your new role as a Youth Ambassador (YA) with Next Steps South West (NSSW).

This booklet is designed to help you recognise and record the skills you build, and the experience you gain along the way. This information will come in handy when you make an application to a university, college or employer one day. Whichever path you choose, together we'll make sure you're future-proof!

As well as showcasing your personal development, this booklet will allow our Evaluation Team to gather evidence about the impact of NSSW projects on students. We do this to ensure our events and activities are beneficial to you. To monitor this activity we will keep a copy of your YA Skills Passport (including pre and post surveys), but don't worry, you'll remain completely anonymous.

Please tick to confirm that you have read and understand the information above relating to the use of your passport by the Next Steps **South West Evaluation Team:**

YES •

NO O



Your Role

Being a YA, you will get involved in many different working situations, each with their own responsibilities and tasks. The key skills you will develop will include:

Independence

Teamwork

Flexibility

Resilience and Motivation

Time-management

Communication and **Interpersonal Skills**

Computing and Technology Skills

Organisation and Planning

Leadership

Presentation Skills

As a YA you'll gain experience in five key areas. Read through the table below to see what activities you can get involved in.

	YA main responsibility To be	Main transferable skills developed
1	an aspirational role model Has characteristics to look up to Appreciates own achievements Inspires others to strive forward Transfers skills and enthusiasm Focuses on own personal development	LeadershipResilience and MotivationCommunication and Interpersonal Skills
2	a promoter of NSSW events and activities • Representative for NSSW • Delivers peer-to-peer knowledge and skills sharing • Information provider • Meets with other target students • Helps with NSSW info area	 Communication and Interpersonal Skills Independence Time-management
3	 a presenter Gives/assists assemblies Speaks at public events Demonstrates opportunities and materials Takes part in group discussions and workshops Attends NSSW Showcase events 	 Presentation Skills Communication and Interpersonal Skills Organisation and Planning
4	a community ambassador • Assists the ISC • 'Here to help' involvement • Supports at evening events e.g. Parents Evenings • Joins external trips • Helps train other YAs	Teamwork Flexibility Communication and Interpersonal Skills
5	 a helper of operations Runner Printing support Preparation of materials Hands outs materials Locates answers or information 	Teamwork Computing and Technology Skills Organisation and Planning

How to Log Your Experience

On the following pages you will see each YA responsibility described in more detail, alongside some writing space for you to fill-in. Please use these blank sections to document your experiences, any tasks you have accomplished, and learning you will carry forward as a result.

If you would like, you can request additional passport pages, which will allow you to continue writing about your transferable skills - so you have all the information you need in one accessible place. Email nextstepssw@plymouth. ac.uk to request your additional pages.



Additionally, why not explore your career options online at nextstepssw.ac.uk/plan-your-future/find-your-career/ or visit careerpilot.com, where you can also identify and evidence your transferable skills using the Skills Map feature.



Skills Reflection Survey - Beginning

Before you start your role as a YA we would like you to reflect on your confidence, when considering a range of skills.

This is an opportunity for you to make a note of how confident you feel now, and to later reflect on whether your confidence in these areas has grown as a result of being a YA.

There are no right or wrong answers to this survey – it is a chance for you to think about how you feel in these areas.

Part One: Confidence

Please score a number between 1-10 to show how confident you feel in these different skills (1 = not at all confident, 10 = very confident).

	1	2	3	4	5	6	7	8	9	10	
Independence											
Teamwork											
Flexibility											
Resilience & Motivation											
Time-management											
Communication & Interpersonal Skills											
Computing & Technology Skills											
Organisation & Planning											
Leadership											
Presentation Skills											

1. What do you hope to gain from	

2. How much do you agree with the following statements?

Part Two: Opportunities and Experience

	Strongly agree	Agree	Unsure	Disagree	Strongly disagree
I am confident as an aspirational role model for NSSW.					
I am able to promote NSSW events and talk to other students about activities.					
I have the opportunity to present information to different groups of people, including students, teachers, and the public.					
I am confident acting as an ambassador for NSSW in my school/college and wider community.					
I have experience of assisting a teacher in organising events, and working with them as a team to support NSSW activities.					

1. Being a Role Model

Never underestimate the impact your own words, actions and attitudes have on other people.

Being a role model doesn't mean you have to be perfect or be in a senior position. Some of the best role models are admired for setting a positive example, and showing fairness to others.

Part of being a role model is relating to people with kindness, compassion and understanding. If you aspire to respect others, they will respect you and what you have to tell them.


DEMONSTRATE CHARACTERISTICS TO LOOK UP TO

APPRECIATE YOUR ACHIEVEMENTS

INSPIRE OTHERS TO STRIVE FOWARD

FOCUS ON YOUR OWN PERSONAL IMPROVEMENT

TRANSFER SKILLS/ABILITIES & ENTHUSIASM




2. Promoting Events & Activities

Acting as a promoter requires strong communication skills, attention to detail and a positive attitude. As a YA you will help us market a range of student activities and free resources, improving awareness of local opportunities.

Remember, it's important to think about your audience. How can you tailor the information you provide to suit them? What type of communication will engage them best? If you're a creative thinker who knows how to motivate others, you'll make a great promoter.






3. Presenting

One of the most important tasks in all working situations is to present ideas clearly and effectively.

Being able to communicate in different speaking situations, such as talking to a group or briefing an individual is part of being a successful presenter. Irrespective of what the situation is, planning what you want to say and how you will say it will help you to be clear and focused.

To capture an audience's attention and gain their trust, try to teach them something new!






4. Building Community & Teamwork

Teamwork is essential to achieving more.

Think about a football team working together to set up the perfect shot. Every team member has a role to play in accomplishing tasks on the job. Although the striker made the winning kick, the kick was made possible by everyone else's planning, skill and cooperation to get the ball to that player.

We often rely on people to help us as we cannot do all things alone. Participating together in a community gives us courage to do more and fulfil our goals.






5. Help & Assistance

Helping and assisting can be hard work but also lots of fun, especially if it draws on some of your main skills and passions.

Getting involved can bring enjoyment and satisfaction, but will also be beneficial in gaining new knowledge, meeting new people, and enhancing career prospects. Helping and assisting takes little effort but can make a big difference to others and yourself.





Skills Reflection Survey - End

Now you have come to the end of your role as a YA we would like you to reflect on your confidence in the different skills we hope you have developed during this experience.

As with the first survey, there are no right or wrong answers – it is a chance for you to think about how you feel in these areas.

Part One: Confidence

Please score a number between 1-10 to show how confident you feel in these different skills (1 = not at all confident, 10 = very confident).

	1	2	3	4	5	6	7	8	9	10
Independence	0	0								
Teamwork										
Flexibility										
Resilience & Motivation										
Time-management										
Communication & Interpersonal Skills										
Computing & Technology Skills		0		0	0					
Organisation & Planning	O						0	0		
Leadership									0	0
Presentation Skills										0

. How much do you	ı agree wit	h the follo	owing state	ements?	
	Strongly agree	Agree	Unsure	Disagree	Strongly disagree
am confident as an aspirational role model for NSSW.					
am able to promote NSSW events and talk to other students about activities.					
have the opportunity to oresent information to different groups of people, ncluding students, teachers, and the public.					
am confident acting as an ambassador for NSSW in my school/college and wider community.					
have experience of assisting a teacher in organising events, and working with them as a team to support NSSW activities.					
Being a YA has helped me to identify different skills that will help me with future course and job applications.					
As a result of my YA role, I feel more confident about applying for a higher education course in the future.					
. How likely are you			e <mark>r educatio</mark> likely No		(circle one Jnsure

Part Two: Opportunities and Experience

GET IN TOUCH

Building these skills as a YA has multiple benefits; they are your springboard for learning success, stepping stones to employment, and foundations of better health and wellbeing. Continue building your skills now and into your next adventure.

- nextstepssw.ac.uk
- nextstepssw@plymouth.ac.uk
- **O1752 587505**